DO NOT SCALE DRAWING

THE INFORMATION CONTAINED HEREIN IS THE EXCLUSIVE PROPERTY OF VIRGINIA PANEL CORP. AND IS SUBMITTED FOR USE BY THE CUSTOMER ONLY. THE DATA SHALL NOT BE DUPLICATED, USED, OR DISCLOSED IN WHOLE OR IN PART FOR ANY PURPOSE OTHER THAN TO MAINTAIN THE EQUIPMENT PROVIDED. CONSULT WITH VIRGINIA PANEL CORPORATION ENGINEERING IF MORE DETAIL IS REQUIRED.

REVISIONS

| ZONE | REV | DESCRIPTION | DATE | APPROVED |
|---|---|---|---|---|
| | D | ECN# 08-540-0015 | 5/7/08 | EH |

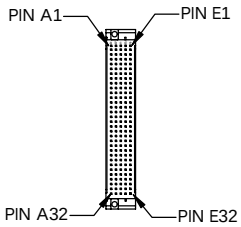


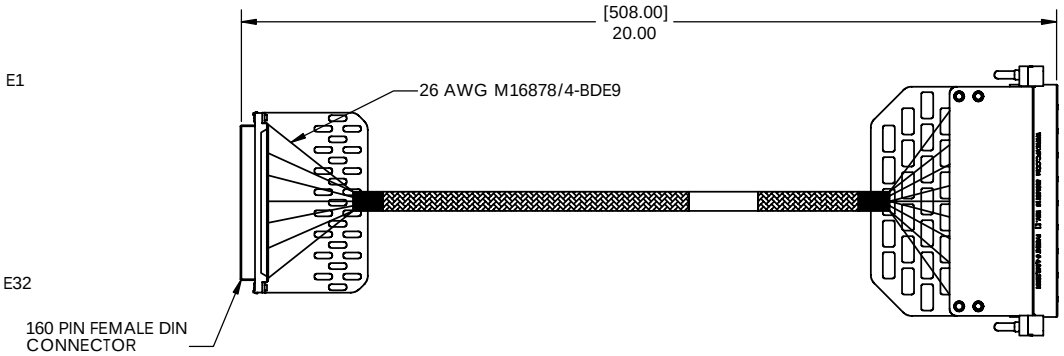


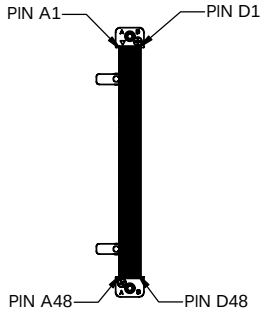


| VPC MODULE 510150115 | DIN 160 PIN FEMALE CONNECTOR | VPC MODULE 510150115 | DIN 160 PIN FEMALE CONNECTOR |
|---|---|---|---|
| PIN A1 | PIN A1 | PIN A26 | PIN A26 |
| PIN A2 | PIN A2 | PIN A27 | PIN A27 |
| PIN A3 | PIN A3 | PIN A28 | PIN A28 |
| PIN A4 | PIN A4 | PIN A29 | PIN A29 |
| PIN A5 | PIN A5 | PIN A30 | PIN A30 |
| PIN A6 | PIN A6 | PIN A31 | PIN A31 |
| PIN A7 | PIN A7 | PIN A32 | PIN A32 |
| PIN A8 | PIN A8 | PIN A33 | PIN B1 |
| PIN A9 | PIN A9 | PIN A34 | PIN B2 |
| PIN A10 | PIN A10 | PIN A35 | PIN B3 |
| PIN A11 | PIN A11 | PIN A36 | PIN B4 |
| PIN A12 | PIN A12 | PIN A37 | PIN B5 |
| PIN A13 | PIN A13 | PIN A38 | PIN B6 |
| PIN A14 | PIN A14 | PIN A39 | PIN B7 |
| PIN A15 | PIN A15 | PIN A40 | PIN B8 |
| PIN A16 | PIN A16 | PIN A41 | PIN B9 |
| PIN A17 | PIN A17 | PIN A42 | PIN B10 |
| PIN A18 | PIN A18 | PIN A43 | PIN B11 |
| PIN A19 | PIN A19 | PIN A44 | PIN B12 |
| PIN A20 | PIN A20 | PIN A45 | PIN B13 |
| PIN A21 | PIN A21 | PIN A46 | PIN B14 |
| PIN A22 | PIN A22 | PIN A47 | PIN B15 |
| PIN A23 | PIN A23 | PIN A48 | PIN B16 |
| PIN A24 | PIN A24 | PIN B1 | PIN B17 |
| PIN A25 | PIN A25 | PIN B2 | PIN B18 |

| VPC MODULE 510150115 | DIN 160 PIN FEMALE CONNECTOR | VPC MODULE 510150115 | DIN 160 PIN FEMALE CONNECTOR |
|---|---|---|---|
| PIN B3 | PIN B19 | PIN B28 | PIN C12 |
| PIN B4 | PIN B20 | PIN B29 | PIN C13 |
| PIN B5 | PIN B21 | PIN B30 | PIN C14 |
| PIN B6 | PIN B22 | PIN B31 | PIN C15 |
| PIN B7 | PIN B23 | PIN B32 | PIN C16 |
| PIN B8 | PIN B24 | PIN B33 | PIN C17 |
| PIN B9 | PIN B25 | PIN B34 | PIN C18 |
| PIN B10 | PIN B26 | PIN B35 | PIN C19 |
| PIN B11 | PIN B27 | PIN B36 | PIN C20 |
| PIN B12 | PIN B28 | PIN B37 | PIN C21 |
| PIN B13 | PIN B29 | PIN B38 | PIN C22 |
| PIN B14 | PIN B30 | PIN B39 | PIN C23 |
| PIN B15 | PIN B31 | PIN B40 | PIN C24 |
| PIN B16 | PIN B32 | PIN B41 | PIN C25 |
| PIN B17 | PIN C1 | PIN B42 | PIN C26 |
| PIN B18 | PIN C2 | PIN B43 | PIN C27 |
| PIN B19 | PIN C3 | PIN B44 | PIN C28 |
| PIN B20 | PIN C4 | PIN B45 | PIN C29 |
| PIN B21 | PIN C5 | PIN B46 | PIN C30 |
| PIN B22 | PIN C6 | PIN B47 | PIN C31 |
| PIN B23 | PIN C7 | PIN B48 | PIN C32 |
| PIN B24 | PIN C8 | PIN C1 | PIN D1 |
| PIN B25 | PIN C9 | PIN C2 | PIN D2 |
| PIN B26 | PIN C10 | PIN C3 | PIN D3 |
| PIN B27 | PIN C11 | PIN C4 | PIN D4 |

| VPC MODULE 510150115 | DIN 160 PIN FEMALE CONNECTOR | VPC MODULE 510150115 | DIN 160 PIN FEMALE CONNECTOR |
|---|---|---|---|
| PIN C5 | PIN D5 | PIN C30 | PIN D30 |
| PIN C6 | PIN D6 | PIN C31 | PIN D31 |
| PIN C7 | PIN D7 | PIN C32 | PIN D32 |
| PIN C8 | PIN D8 | PIN C33 | PIN E1 |
| PIN C9 | PIN D9 | PIN C34 | PIN E2 |
| PIN C10 | PIN D10 | PIN C35 | PIN E3 |
| PIN C11 | PIN D11 | PIN C36 | PIN E4 |
| PIN C12 | PIN D12 | PIN C37 | PIN E5 |
| PIN C13 | PIN D13 | PIN C38 | PIN E6 |
| PIN C14 | PIN D14 | PIN C39 | PIN E7 |
| PIN C15 | PIN D15 | PIN C40 | PIN E8 |
| PIN C16 | PIN D16 | PIN C41 | PIN E9 |
| PIN C17 | PIN D17 | PIN C42 | PIN E10 |
| PIN C18 | PIN D18 | PIN C43 | PIN E11 |
| PIN C19 | PIN D19 | PIN C44 | PIN E12 |
| PIN C20 | PIN D20 | PIN C45 | PIN E13 |
| PIN C21 | PIN D21 | PIN C46 | PIN E14 |
| PIN C22 | PIN D22 | PIN C47 | PIN E15 |
| PIN C23 | PIN D23 | PIN C48 | PIN E16 |
| PIN C24 | PIN D24 | PIN D1 | PIN E17 |
| PIN C25 | PIN D25 | PIN D2 | PIN E18 |
| PIN C26 | PIN D26 | PIN D3 | PIN E19 |
| PIN C27 | PIN D27 | PIN D4 | PIN E20 |
| PIN C28 | PIN D28 | PIN D5 | PIN E21 |
| PIN C29 | PIN D29 | PIN D6 | PIN E22 |

| VPC MODULE 510150115 | DIN 160 PIN FEMALE CONNECTOR | | |
|---|---|---|---|
| PIN D7 | PIN E23 | | |
| PIN D8 | PIN E24 | | |
| PIN D9 | PIN E25 | | |
| PIN D10 | PIN E26 | | |
| PIN D11 | PIN E27 | | |
| PIN D12 | PIN E28 | | |
| PIN D13 | PIN E29 | | |
| PIN D14 | PIN E30 | | |
| PIN D15 | PIN E31 | | |
| PIN D16 | PIN E32 | | |

| | |
|---|---|
| MATING MODULE | 510151105 (1) |
| MATING PATCHCORDS | 7-123926000-036 (160) |

1 FOR APPLICATION, USE & CARE INFORMATION CONSULT VPC USERS GUIDE @WWW.VPC.COM

NOTES:

**CUSTOMER DRAWING - CUSTOMER DRAWING**

SOLIDWORKS DRAWING FILE

DIMENSIONS ARE SHOWN AS: (millimeters) INCHES

REMOVE BURRS. BREAK SHARP EDGES

MATERIAL

FINISH

| SIGNATURES | | DATE |
|---|---|---|
| DR | E. HUBBARD | 5/19/03 |
| CHK | R. HERRON | 5/19/03 |
| ENG | E. HUBBARD | 5/19/03 |
| PROD | | |
| ASSY | | |
| Q A | | |
| APPD | | |

**VIRGINIA PANEL CORPORATION**
WWW.VPC.COM

CABLE ASM 1-192 PIN RCVR MODULE TO 160 PIN FEMALE DIN, 20"

| SIZE | FSCM NO. | DWG.NO. | REV |
|---|---|---|---|
| C | 18117 | 540069010140 | D |

SCALE: NONE 5/19/03 540069010140 SHEET 1OF1